## **Outdoor Furniture**



If you have any problems with this product (missing or damaged parts, assembly issues, etc.),

#### PLEASE DO NOT RETURN TO THE RETAILER/STORE

from where you purchased the product.

Please call our Toll-Free Customer Service Hotline at: 1-866-988-3300

Between 8:00 AM and 5:00 PM PST, Monday through Friday

To expedite any future warranty claims, please retain the instruction sheet, warranty card and receipt for future use.

#### **Care and Maintenance**

Store furniture in an upright position. Be careful to never allow water to build up in the frames as this will cause corrosion and freeze damage in cold climates. Wash all frames with a solution of mild soap and water. Rinse with clean water and dry with a soft absorbent cloth towel. Frames can be treated with a liquid wax for maximum protection against UV rays and/or salty, damp air. If your set includes cushions, slings, and/or an umbrella they may be cleaned by hand with a solution of soap and water with a clean water rinse. (Never machine wash cushions, slings or umbrella covers as this will result in shrinkage or damage). After cleaning cushions tip on end and allow to drip dry. (Never use a commercial or home dryer to tumble dry fabric goods). Do not use bleach or solvents to clean any product! This will void the warranty.

6/1/2015 (a)

### **Outdoor Furniture**

#### 1-Year Limited Warranty Program

For a period of one (1) year after date of purchase, the Manufacturer will either repair or replace defective components in accordance with this Limited Warranty. This warranty is between the Manufacturer and the original purchaser and is valid only when accompanied by the original purchaser's sales receipt showing original date of purchase and location of purchase. Replacements under this warranty revert back to the date of original purchase for future warranty.

The Manufacturer or its authorized dealer can accept or reject warranty claims based on its findings. This warranty applies in normal residential use only and is not intended for commercial use. The Manufacturer can make substitutions as required of materials, components, and sub-components of comparable value and utility. This warranty is limited to product repair or replacement (to be determined solely by the Manufacturer). Warranty return is limited to only the single affected component.

This limited warranty covers only manufacturing defects and does not cover normal wear and tear, damage due to acts of nature (such as, but not limited to freezing or high winds), abuse or misuse, including chemical damage from suntan oil or other chemicals, exposure to extreme heat or cold, abrasion or excessive weight. This product is intended to be used in standard installations only. This warranty is void if the product is not used for its intended purpose. The Manufacturer disclaims liability for any aspect of installation and any inconvenience caused by a defective part of a component.

Certain items are not covered by this warranty. These include, but are not limited to the following:

- 1. Components subjected to abuse, including abuse intended to simulate failure.
- 2. Damages caused by retailer, shipper or installation crew (such as scratches, dents, tears, chips, etc.).
- 3. Any part which merely exhibits normal wear yet functions essentially as new, including chips, scratches or stretching of materials and stitching.
- 4. Tears, punctures, scratches or any damage caused by improper installation or use.
- 5. Damage to frames/welds resulting from improper assembly or exposure to water and/or sub-freezing temperatures is not covered. General frame rusting is not covered.
- 6. Fading and/or discoloration of fabrics/cushions/straps/wicker resulting from exposure to the elements, chemicals, oils, fluids or any other cause are not covered.
- 7. Umbrella bases are not covered under any circumstances.
- 8. Items sold "as is" or floor models.

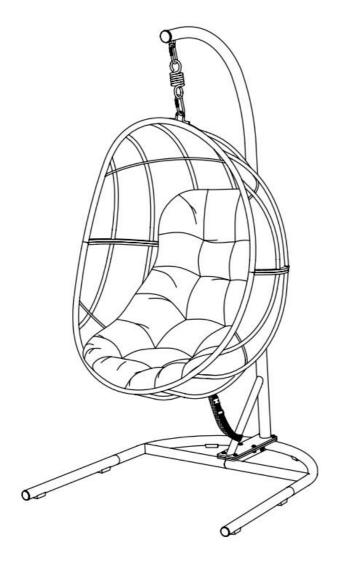
To make a claim, call the toll-free number below. Please have available a copy of the original sales receipt along with a brief description of the problem. Please also provide your email address and daytime telephone or cell phone number. All items may be charged actual freight costs plus \$15 for handling. Repairs or replacement will be made at the Manufacturer's option. Sales and use taxes, plus shipping and handling charges are the responsibility of the consumer.

THIS IS THE ENTIRE EXCLUSIVE EXPRESS LIMITED LIABILITY. THE MANUFACTURER NEITHER MAKES NOR IS RESPONSIBLE FOR ANY OTHER WARRANTIES, EITHER EXPRESS OR IMPLIED, INCLUDING THOSE OF RETAILING DEALERS. THIS EXCLUSIVE REMEDY IS LIMITED TO RECEIPT OF A CREDIT IN CONNECTION WITH THE REPAIR OR REPLACEMENT OF ANY PRODUCT OR COMPONENT DEEMED TO BE DEFECTIVE UNDER THE TERMS AND CONDITIONS AS STATED IN THIS WARRANTY. NEITHER THE PRODUCT MANUFACTURER NOR ITS AGENTS SHALL BE LIABLE IN ANY CASE FOR INCIDENTAL, INDIRECT, SPECIAL OR CONSEQUENTIAL DAMAGES RESULTING FROM THE USE OF THIS PRODUCT OR ARISING OUT OF ANY BREACH OF THIS WARRANTY OR NEGLIGENCE EVEN IF IT HAS BEEN ADVISED OF THE POSSIBILITY OF SUCH DAMAGES. EXCEPT AS OTHERWISE MAY BE REQUIRED BY LAW, THERE ARE NO OTHER EXPRESS OR IMPLIED WARRANTIES OTHER THAN THE WARRANTY DESCRIBED HEREIN, AND ALL OTHER WARRANTIES, INCLUDING ANY IMPLIED WARRANTY OF MERCHANTABILITY OR FITNESS FOR A PARTICULAR PURPOSE ARE EXPRESSLY DISCLAIMED.

Contact Customer Service at 1-866-988-3300

7/28/2018

# Assembly Instructions GCS09101A



## Steel/Wicker Egg Swing Chair

Weight Limit: 250 lbs

Questions, problems, or missing parts?

Before returning to the store, call Customer Service.

866-988-3300

8 a.m. -5 p.m., PST Monday - Friday

Retain this manual for future use.

## **Table Parts & Tools**

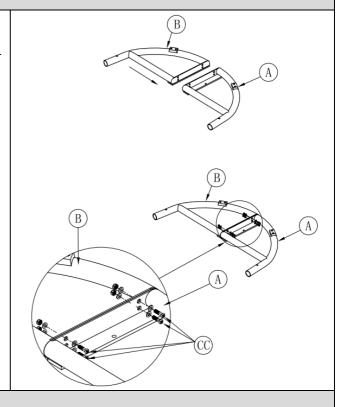
PART	QTY	PICTURE & DESCRIPTION	PART	QTY	PICTURE & DESCRIPTION
Α	1	Base part 1	AA	1	M8 *60mm bolt with washer& nut
В	1	Base part 2	ВВ	4	M8*30mm bolt with washer& nut
С	2	Base part 3	CC	4	M8*25mm bolt with washer& nut
D	1	Upright pole	DD	2	<b>(□   </b> M8*20mm bolt with washer
E	1	Bent tube	EE	6	M6*40mm bolt with washer& nut
F	1	Basket 1	FF	2	<b>▶</b>   M6*15mm bolt with washer
	-				hook
G		Basket 2  Cushion	GG	1	Silencing buckle
<u>H</u>		COSTIIOLI	HH	2	Alllen wrench
			Ш	1	

				S	
		JJ	1	Wrench	
		WARNING: To avoid damaging this product, assemble it on a soft, non-abrasive surface such as carpet or cardboard.			

## **Table Assembly**

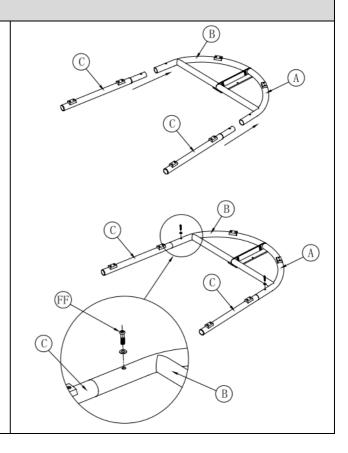
#### Step 1:

 Connect the base part 1(A) and base part 2(B) with M8\*25mm bolt with washer& nut (CC).



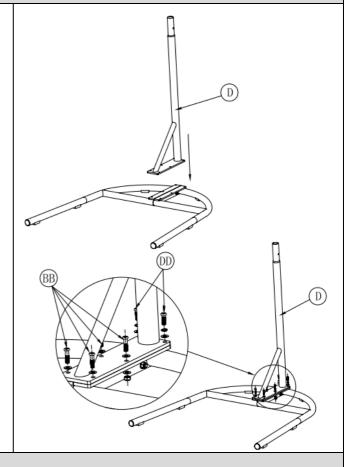
#### Step 2:

 Insert the base part 3 (C) into base part 1(A) and base part 2(B), tighten with M6\*15mm bolt with washer (FF).



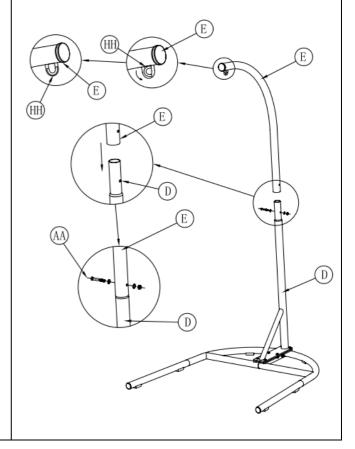
#### Step 3:

 Attach the upright pole (D) to the base with M8\*20mm bolt with washer (DD) and M8\*30mm bolt with washer & nut (BB) as shown.



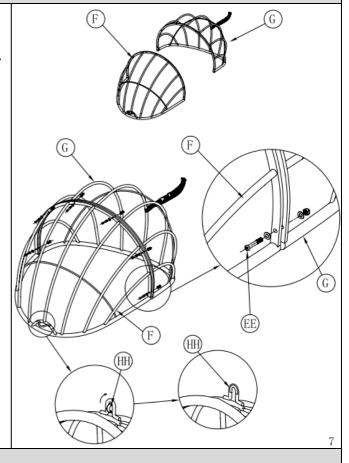
#### Step 4:

- Insert upright pole (D) into bent tube (E).
   Tighten with M8 \*60mm bolt with washer& nut (AA).
- Roll to insert the silencing buckle (HH) into the ring as shown.



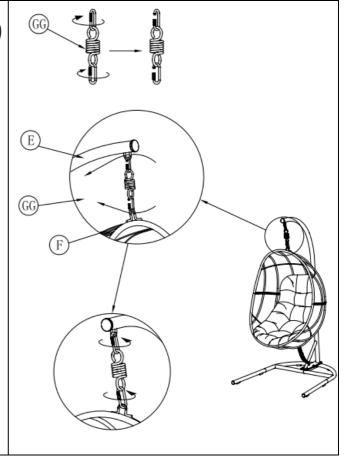
#### Step 5:

- Connect the basket 1(F) and basket 2(G) with M6\*40mm bolt with washer& nut (EE).
- Roll to insert the silencing buckle into the ring as shown.



#### Step 6:

- Connect the basket and the bent tube (E) with hook (GG).
- Screw to close the hook (GG).



## Step 7:

- Attach the band to the base, tighten all the bolts and make sure it is stable.
- Assembly is completed.

